

TABLE 1 PERSONNEL BY CLASSIFICATION AND HOUSING LOCATION

As of: 30-Sep-22

CLASSIFICATION	LIVING IN GOV QTRS	LIVING IN NON-GOV QTRS	TOTAL
1. APPROPRIATED FUND MILITARY			
Active Duty Air Force Reserve*	987 0	4468 22	5455 22
TOTAL:	987	4490	5477
2. ACTIVE DUTY MILITARY DEPENDENT	S 2714	3018	5732
3. APPROPRIATED FUND CIVILIANS			
General Schedule Federal Wage System			406 175
		TOTAL:	581
4. NON-APPROPRIATED FUND CONTRAC	Γ CIVILIANS ANI) PRIVATE BUSINESS	
Civilian NAF			136
Civilian BX			138
Contract Civilians (not elsewhere included)** Private Businesses On Base, By Type:	ŧ		132
Branch Banks/Credit Union			14
Other Civilians (not elsewhere included)			37
		TOTAL:	457

TOTAL PERSONNEL: 12,247

^{*}Air Force Reserve members are only those members in the Individual Mobilization Augmentees (IMA) Program residing within the 587XX ZIP code.

^{**}Contract civilians are individuals who are hired by a local firm which has their place of work at an on-base government facility.

TABLE 2 ANNUAL PAYROLL BY CLASSIFICATION AND HOUSING LOCATION

As of: 30-Sep-22

LIVING LIVING
IN GOV QTRS IN NON-GOV QTRS TOTAL

(\$) (\$)

CLASSIFICATION

1. APPROPRIATED FUND MILITARY

Active Duty \$32,017,407 \$304,178,185 \$336,195,592 Air Force Reserve \$0 \$1,356,558 \$1,356,558

TOTAL: \$32,017,407 \$305,534,743 \$337,552,150

2. APPROPRIATED FUND CIVILIANS

General Schedule \$48,354,088 Federal Wage System \$18,885,705

TOTAL: \$67,239,793

3. NON-APPROPRIATED FUND AND PRIVATE BUSINESS

Civilian NAF
Civilian BX

\$3,833,763
\$4,138,469

Private Businesses On-Base, By Type:

Branch Bank/Credit Union \$559,994
BBC Privatized Housing \$2,765,035

TOTAL: \$11,297,261

TOTAL ANNUAL PAYROLL: \$416,089,204

TABLE 3 EXPENDITURES FOR CONSTRUCTION, SERVICES, AND PROCUREMENT OF MATERIALS, EQUIPMENT, AND SUPPLIES

As of: 30-Sep-22

1. CONSTRUCTION

ACTUAL ANNUAL
EXPENDITURES

Missile Field \$1,980,245 Operations & Maintenance \$14,184,100

TOTAL: \$16,164,345

2. SERVICES

Services Contracts * \$8,530,000 Medical Service Contracts \$3,704,629

TOTAL: \$12,234,629

3. MATERIALS, EQUIPMENT, AND SUPPLIES PROCUREMENT

Commissary	\$259,383
The Exchange (BX)	\$31,112
Health (Tri-Care, Government cost only)	\$24,998,000
Education (Impact aid and tuition assistance)	\$7,002,872
Non-Appropriated Fund (NAF)	\$1,326,700
TDY	\$450,864
Government Purchase Card (local area)	\$5,439,778
BBC Privatized Housing	\$2,765,035

TOTAL: \$42,273,744

TOTAL ANNUAL EXPENDITURES: \$70,672,718

^{*} Includes only contracts in the local economic area or contracts requiring the use of locally supplied goods and services.

TABLE 4
ESTIMATE OF NUMBER AND DOLLAR VALUE OF INDIRECT JOBS CREATED

As of: 30-Sep-22

Type of Personnel	# of Base Jobs	Multiplier	# of Indirect Jobs
ACTIVE DUTY MILITARY	5,455	0.29	1,582
RESERVE	22	0.13	3
APF CIVILIANS	581	0.43	250
OTHER CIVILIANS	457	0.43	197
	TOTAL: $\overline{6,515}$		2,032

ESTIMATED NUMBER OF INDIRECT JOBS CREATED: 2,032

AVERAGE ANNUAL PAY FOR THE LOCAL COMMUNITY: \$53,248

ESTIMATED ANNUAL DOLLAR VALUE OF JOBS CREATED: \$108,199,936

Data Sources:

Multipliers: LMI Economic Impact Database, 1995 Base Realignment and Closure Indirect Job Multipliers, Feb 95

Avg Annual Pay: Current tables for Average Annual Pay are accessible at http://www.bls.gov/cew

TABLE 5 TOTAL ANNUAL ECONOMIC IMPACT ESTIMATE

As of: 30-Sep-22

ANNUAL PAYROLL: \$416,089,204

 Military
 \$337,552,150

 Federal Civilian
 \$67,239,793

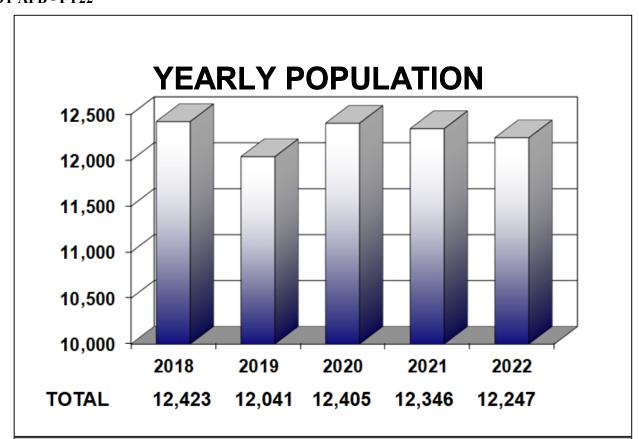
 Other Civilian
 \$11,297,261

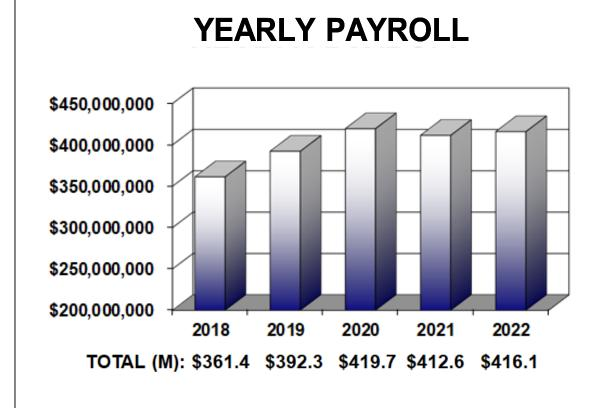
ANNUAL EXPENDITURES: \$70,672,718

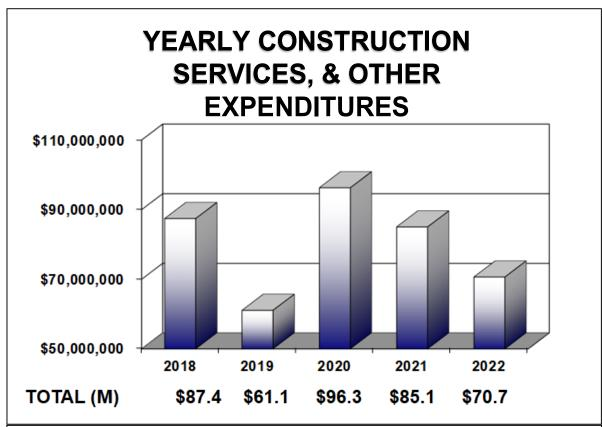
ESTIMATED ANNUAL DOLLAR VALUE OF JOBS CREATED: \$108,199,936

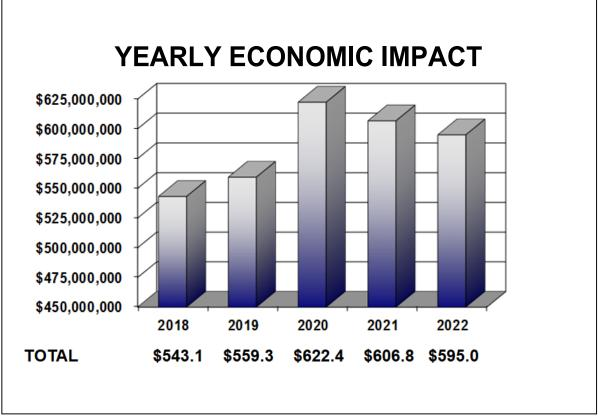
Estimated Indirect Jobs Created 2,032 Average Annual Pay \$53,248

GRAND TOTAL: \$594,961,858









MILITARY RETIREES

As of: 30-Sep-22

	TOTAL RETIREES	GROSS PAYROLL
Air Force	1,229	\$32,268,000
Army	167	\$3,156,000
Navy	46	\$1,068,000
U.S. Marine Corps	16	\$320,000
	TOTAL: 1,458	
	,	\$36,812,000

